INSTALLATION CONTACTOR Instruction Leaflet DOC:INC2020



1 Technical information

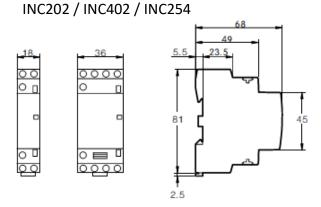
120 E14 02033					
Complies with	IEC EN 61095				
IP RATING	IP20 EN 60529				
Mounting	35mm top hat din rail				
Ambient temperature	-5°C to +60°C				
Rated impulse withstand voltage (Uimp)	2.5kV				
Voltage (Ue) 2P/4P	250V AC /400V AC				
Rated insulation voltage (Ui)	500V				
Rated coil voltage	230V/ 50Hz				
Number of Poles (normally open)	2,4				
Rating (A) AC-7a	20,25,40,63				

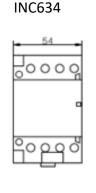
ATTENTION

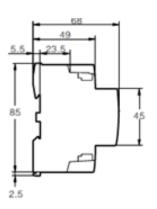
9mm spacers must be fitted either side, when installing installation contactor beside protection device, to allow free air to circulate

Part number	INC202	INC402	INC254	INC634
Number of poles (N/O)	2	2	4	4
AC-7a (A)	20	40	25	63
AC-7b (A)	6.4	15	8.5	20
Ith (thermal) (A)	20	40	25	63
Holding VA	2.7	4.6	4.6	6.5
Inrush VA	9.2	34	34	53
Dissipated W	1.2	1.6	1.6	2.1
Torque(control circuit)	0.8Nm	0.8Nm	0.8Nm	0.8Nm
Torque(power circuit)	0.8Nm	3.5Nm	0.8Nm	3.5Nm
Max. cable capacity	4mm²	16mm²	4mm²	16mm²
Module width	18mm	36mm	36mm	54mm

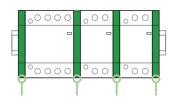
Dimensions











- 1b Installation contactors must be installed by a qualified electrician in accordance with the current IET Wiring Regulations BS 7671.
- 1c Total load must not exceed the rating of the installation contactor or any additional limitation.

2 Installation

- 2a Installation contactor range designed to fit FuseBox consumer units and modular enclosures.
- 2b Clip securely on to the din rail making sure the din rail clip at the bottom is pushed in, locking the installation contactor onto the din rail. **Fit 9mm plastic spacer either side to allow free air to circulate.**
- 2c Cut, dress and connect cables as shown in the wiring diagram on the front of the installation contactor

3 Connections

3a Before powering up the circuit check all connections are TORQUED. Loose connections cause fires!!!!

4 Testing

4a On completion of the installation, it must be tested in accordance with the latest edition of the IET Wiring Regulations for Electrical Installations (BS 7671).



FuseBox



www.fusebox.co.uk



